Evolution •

Adaptive Autopilot Systems







Why you need Evolution... Race, cruise, or fish, Evolution



No Fuss

- No lengthy calibration procedures to perform
- No compass calibration required
- 9-axis precision monitoring of pitch, roll, yaw and heading



Easy to install

- Freedom from the restrictions of conventional heading sensors;
 - EV sensor core can be installed above or below deck
 - Install upsidedown or off the vessels centreline
- Plug and play connections



Robust

Enclosure is fully sealed and built to IPX6 waterproofing standards



Fuel Efficient

Evolution autopilots steer so accurately they will save fuel and get you to your destination faster





will take command

Easily selectable performance modes



Race Performance

When only the best will do. Razor sharp course keeping. Fine-tuned for racers!



Cruising Performance

Superb course keeping and crisp turns in all conditions – the Raymarine skippers choice



Control Evolution from the p70/p70R control heads or direct from your

Leisure Performance

Raymarine MFD.

For relaxed boating when soaking up the sun is more attractive than precise course keeping



For more information about Evolution, visit our website **www.raymarine.com** or contact your Raymarine dealer

Evolution perfect on all points of sail



Downwind with kite up



Beam reach with quartering sea



Upwind in short chop



Evolution Cockpit and Inboard/Outboard Autopilots

EV-1 autopilots consist of a Control Head, EV-1 Sensor, Actuator Control Unit (ACU) and drive unit. The drive unit (inboard mechanical/hydraulic or cockpit mounted), and correct ACU for your vessel is dependent on the steering system and displacement of the vessel itself.

Evolution Drive-by-Wire Propulsion

EV-2 has been designed for the latest drive-by-wire steering systems and connects directly to Raymarine's SeaTalk^{ng} bus. EV-2 also has a dedicated CAN Bus port for direct connection to steer-by-wire steering systems — such as ZF Pod Drives, Yamaha Helm Master, Volvo IPS** and Seastar Solutions Optimus systems.

A single CAN Bus connection to the EV-2 eliminates the need for an Actuator Control Unit (ACU), further simplifying installation.

Evolution Typical System



p70 or p70R Control Heads



Evolution System Packs

Part	Inboard Pilot Pack Description	Typical Vessel Type	Pack Contents					
Number			EV	ACU	Rudder Ref*	Control Head	Drive	
T70155	EV-200 Sail	Mid-size sail	EV-1	200	•	p70	_	
T70156	EV-200 Power	Mid-size power	EV-1	200	•	p70R	-	
T70157	EV-200 Hydraulic	Mid-size power	EV-1	200	•	p70R	Type 1 Hydraulic Pump	
T70158	EV-200 Linear	Mid-size sail	EV-1	200	•	p70	Type 1 Mechanical Linear	
T70159	EV-200 Sport	Sport runabouts	EV-1	200	•	p70R	Helm Mounted Sport Drive	
T70160	EV-300 Solenoid	Vessels with solenoid controlled steering	EV-1	300	•	p70R	-	
T70161	EV-400 Sail	Large sail	EV-1	400	•	p70	_	
T70162	EV-400 Power	Large Power	EV-1	400	•	p70R	-	
T70164	EV-Drive by Wire	Drive-by-wire	EV-2	-		p70R	-	

 $[\]ensuremath{^{\star}}$ Optional fit rudder reference unit supplied as standard

^{**} Optional Volvo IPS gateway required plus additional cabling



Drive-by-Wire Partners: • Seastar Solutions (Optimus 360 and Optimus eps) • Volvo Penta • ZF • Yamaha Helm Master

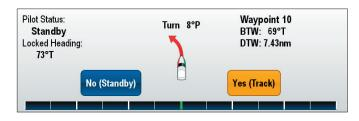


Complete your Evolution autopilot system with a p70 or p70R autopilot control head. The p70 and p70R feature vibrant colour displays and are powered by Raymarine's intuitive LightHouse user interface. LightHouse organises all options into a simple menu structure, so with Evolution's quick 3-step setup process you will be up and running in minutes.



MFD Pilot Control

Evolution pilots can also be controlled from a Series, c Series, e Series and gS Series Raymarine multifunctional displays (MFD).



p70R Control Head

Features a rotary dial control for power boaters. Use the rotary dial for menu and course changes or activate power steer mode and steer manually right from the p70R.

Auto



p70 Control Head

Designed for sailing yachts, the p70 offers simple 1 and 10 degree direct course changes at the touch of a button.



THE EVOLUTION AUTOPILOT RANGE

Cockpit Autopilots

EV-100 autopilots are installed in the cockpit of tiller and wheel steered yachts and smaller power boats. An EV-100 system consists of an EV-1 Sensor, ACU-100 Autopilot Control unit, drive unit and control head. The following table lists the cockpit pilots and their vessel suitability.









ACU-100







p70 CONTROL HEAD

p70R CONTROL HEAD

1

WHEEL DRIVE

0.5L PUMP DRIVE

TILLER DRIVE

Part	Cockpit Pilot	Maximum	Vessel	Pack Contents				
Number	Description	Displacement	Type	EV	ACU	Control Head	Drive	
T70152	EV-100 Wheel	7,500kg (16,000lbs)	Sail	EV-1	ACU-100	p70	Wheel Drive	
T70153	EV-100 Tiller	6,000kg (13,200lbs)	Sail	EV-1	ACU-100	p70	Tiller Drive	
T70154	EV-100 Power	3,181kg (7,000lbs)	Power	EV-1	ACU-100	p70R	0.5L Hydraulic Pump	

Inboard/Outboard Autopilots

The Evolution inboard range consists of autopilot packs designed to suit specific vessel types, steering systems and vessel displacements.

Autopilot pack selection is, therefore, determined by:

- 1. The type of steering system installed on your vessel
- 2. If the steering system is hydraulic, the size of the ram (in cc); in hydraulic systems the pump has to be matched to the ram
- 3. The size and displacement of your vessel always take the fully laden displacement of your vessel into account (often 20% above the designed displacement)

With this information obtained, the correct pack for your vessel can be selected from the table below in conjunction with your drive.

Duite Heite	RAM Capacity (cc) (Hydraulic)	Vessel	Autopilot System				
Drive Units		Displacement (kg)	EV-100	EV-200	EV-300	EV-400	
Type 0.5L Hydraulic Pump	50-110	NA	•				
Type 1 Hydraulic Pump	80-230	NA		•			
Type 1 Mechanical Rotary / Linear Drives		11,000kg (24,000lbs)		•			
Type 1 Universal Stern Drives		NA		•			
Type 2 Hydraulic Pump	230-350	NA				•	
Type 3 Hydraulic Pump	350-500	NA				•	
Type 2 Hydraulic Linear		22,000kg (48,000lbs)				•	
Type 3 Hydraulic Linear		35,000kg (77,000lbs)				•	
Type 2 Short Mechanical Linear Drives		15,000kg (33,000lbs)				•	
Type 2 Long Mechanical Linear Drives		20,000kg (44,000lbs)				•	
Type 2 Mechanical Rotary Drives		20,000kg (44,000lbs)				•	
Solenoid Drive Units		NA			•		
ZF Saildrive Systems		NA				•	













MECHANICAL DRIVES

HYDRAULIC PUMPS

CU-200/300/400

EV-1 / EV-2 p70 CONTROL HEAD

p70R CONTROL HEAD

EV1 / EV2 SPECIFICATIONS

Nominal Power supply: 12 V (powered by SeaTalk^{ng} system) **Operating voltage range:** 10.8 V to 15.6 V dc

Power consumption: 30 mA

SeaTalk^{ng} LEN (Load Equivalency Number): 1

Waterproofing rating: IPX 6

Operating temperature: -20 °C to +55 °C (-4 °F to +131 °F)

Relative Humidity: max 93%

Sensors: 3-axis digital accelerometer; 3-axis digital compass and 3-axis gyro

digital angular rate sensor

Data Connections: SeaTalk^{NG} and NMEA 2000 DeviceNet (EV-2 only; port not

used on EV-1 unit) Weight: 0.29 kg (0.64 lbs)

ACU 100 SPECIFICATIONS

Nominal Power supply: 12 V Operating voltage range: 10.8 V to 15.6 V dc

Drive Current output: maximum continuous 7 A at supply voltage Power consumption (standby) main power supply: 300 mA at 12 V

Data Connections: SeaTalkng

Operating temperature: -20 °C to +55 °C (-4 °F to +131 °F) Connections: Rudder reference sensor; drive motor; ground Waterproof rating: connector panel IPX2; Drive electronics IPX6

ACU 200/300/400 SPECIFICATIONS

Nominal Power supply: 12 V or 24 V Operating voltage range: 10.8 V to 31.2 V dc

Power consumption (standby) – main power supply: 300 mA (12 / 24 V) Power consumption(standby) – SeaTalk^{ng} power supply: 20 mA (12 V)

SeaTalk^{ng} LEN (Load Equivalency Number): 1 SeaTalk^{ng} Power out: 3 A at 12 V (fuse protected at 3 A)

Data connections: SeaTalk^{ng}

Connections: ACU-200: Rudder reference sensor / Sleep switch / Power / Drive motor / Drive clutch / Ground ACU-300: Rudder reference sensor / Sleep switch / Power / Solenoid drive out / Return / Ground ACU-400: Rudder reference sensor / Sleep switch / Power / Drive motor / Drive clutch / Ground /

Digital Input / Output (DIO)

Drive Current Output: ACU-200: maximum continuous 15 A at

supply voltage; ACU-300: maximum continuous 5 A at supply voltage and ACU-400: maximum

continuous 30 A at supply voltage.

Drive Clutch Output: ACU-200: Up to 2.0 A continuous, selectable between 12 / 24 V; ACU-300: No clutch connection and ACU-400: Up to 4 A continuous at 12 V

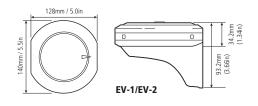
on 12 V systems / Up to 4 A continuous at 24 V on 24 V systems / Up to 4 A continuous at 12 V on 24

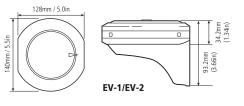
Waterproofing rating: drip resistant

Operating temperature: -20 °C to +55 °C (-4 °F to +131 °F).

Relative Humidity: max 93% Weight: 2.2 kg (4.84 lbs)

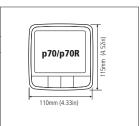
Note: All specifications are subject to change without prior notice.





•Raymarine **ACU 100** 180 mm (7.1 in) 159.3 mm (6.3 in) 52 mm (2.0 in

0 .8mm (8.33in ACU 2/3/400 Θ 284mm (11.18in) 64.5mm (2.53in)



Raymarine UK Limited T: +44 (0)1329 246 700	Raymarine Asia Pty Ltd T: (+61) (0)2 9479 4800	Raymarine Inc. T: (+1) 603.324.7900
Raymarine France T: (+33) (0) 146497230	Raymarine Finland Oy T: (+358) (0) 207619937	Raymarine Italy T: (+39) (0)2 99451001
Raymarine Belgium (Order Processing) T: (+32) 765 79 41 74	Raymarine Denmark T: (+45) 4371 6464	Raymarine Germany GmbH T: (+49) (0) 40 237 8080
Raymarine Nederland T: (+31) (0) 26 361 4242	Raymarine Norway T: (+47) 69 264 600	Raymarine Sweden AB T: (+46) 317 633670

Finding a Dealer: Raymarine has an extensive Worldwide network of dealers. To find a dealer near you, go to www.raymarine.com/locatedealer

Safety Notice

Raymarine products are intended to be used as aids to navigation and must never be used in preference to sound navigational judgement. Their accuracy can be affected by many factors, including environmental conditions, equipment failure or defects, and incorrect installation, handling or use. Only official government charts and Notices to Mariners contain all the current information needed for safe navigation, and the captain is responsible for their prudent use. It is the user's responsibility to use official Government charts, Notices to Mariners, caution and proper navigational skill when operating any Raymarine product.

Content Note

The technical and graphical information contained in this brochure, to the best of our knowledge, was correct as it went to press. However, the Raymarine policy of continuous improvement and updating may change product specifications without prior notice. Therefore, unavoidable differences between the product and this brochure may occur from time to time, for which liability cannot be accepted by Raymarine.

Specifications

All specifications are subject to change without prior notice. Visit www.raymarine.com for the most up-to-date specifications. Some images are for illustration purposes only.

For a list of trademarks, please refer to our website www.raymarine.com

Photography

The photography used in this brochure is supplied courtesy of: Billy Black; Joe McCarthy; Galeon; Riviera; Viksund; Onne van der Wal and iStockPhoto

Note: Equipment described herein may require US Government authorisation for export purposes. Diversion contrary to US law is prohibited.



FREE WARRANTY UPGRADE FROM 2 YEARS TO 3 YEARS

Go to www. raymarine.com/warranty for more information and conditions





